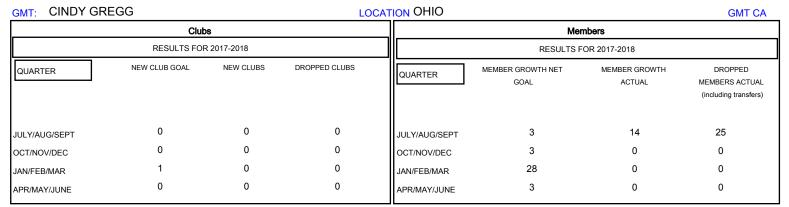
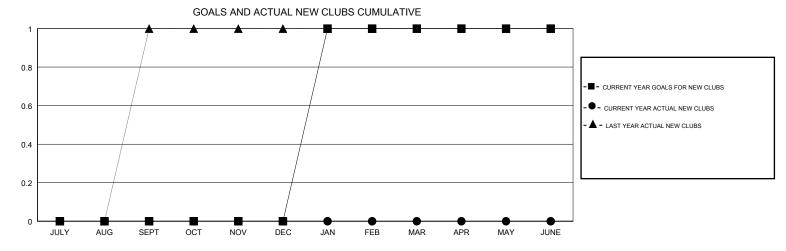


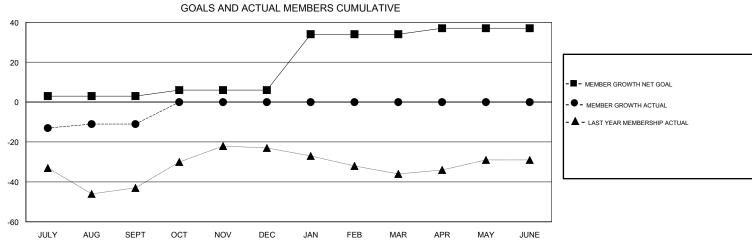
MONTHLY MEMBERSHIP PROGRESS REPORT

District 13 OH1

Results as of: 09/30/2017







DROPPED CLUBS: 0 DROPPED MEMBERS		9 CLUBS OF 59 ADDED 1 OR MORE NEW MEMBERS	GENDER DISTRIBUTION MALE 1,360 (79.49%) FEMALE 351 (20.51%) Women Percentage Fiscal Year Goal: 27%	
DECEASED	6	CLICK HERE FOR CUMULATIVE MEMBERSHIP DATA	TOTAL FAMILY UNIT MEMBERS 2	270
CLUB CANCELLED	0			
OTHER	19		FAMILY MEMBERS PAYING HALF 1 DUES	138
TOTAL	25		1	